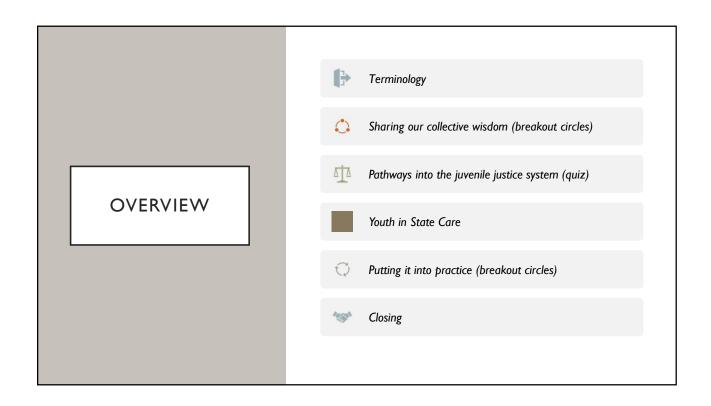

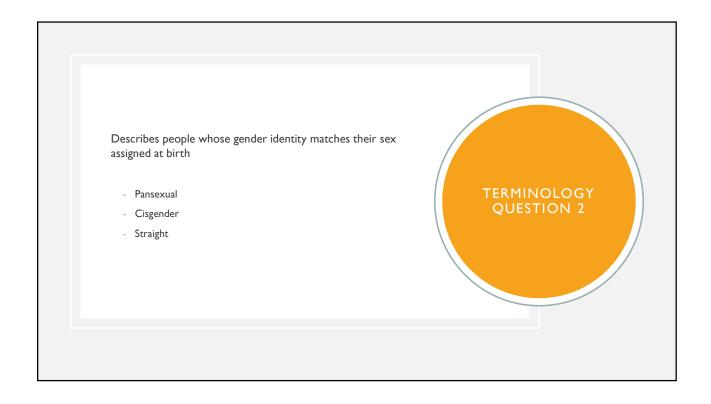
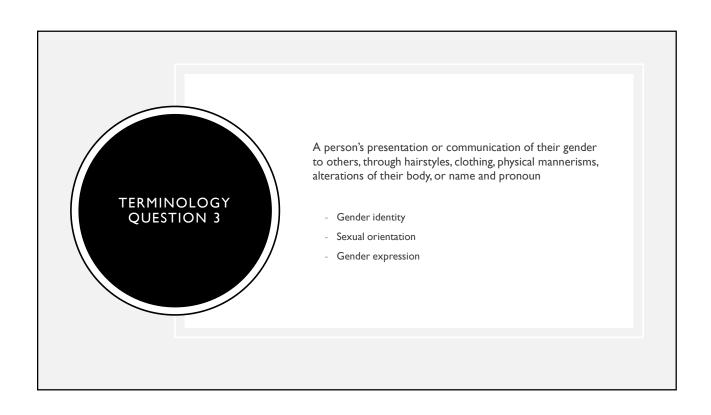
HIDDEN IN PLAIN SIGHT: LGBQ/GNCT YOUTH IN THE JUVENILE JUSTICE AND CHILD WELFARE SYSTEMS Carolyn Reyes, ESQ Aisha Canfield, MPP

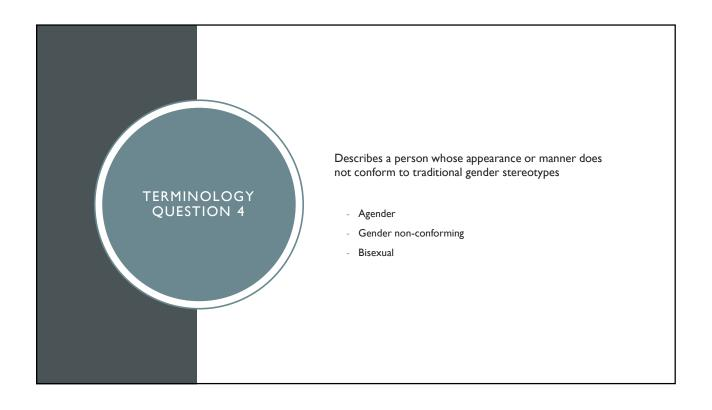


SOGIE TERMINOLOGY POLL

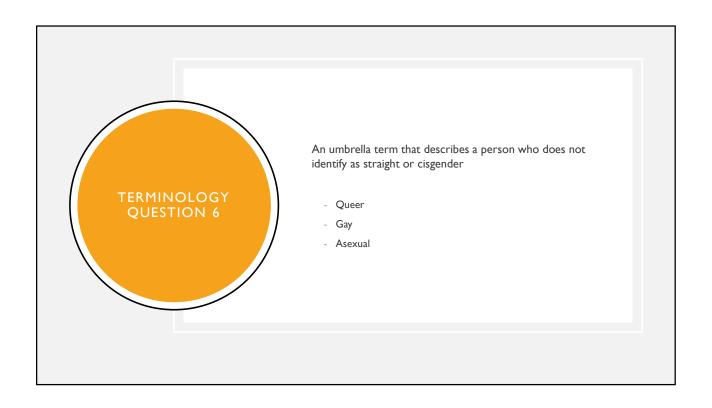


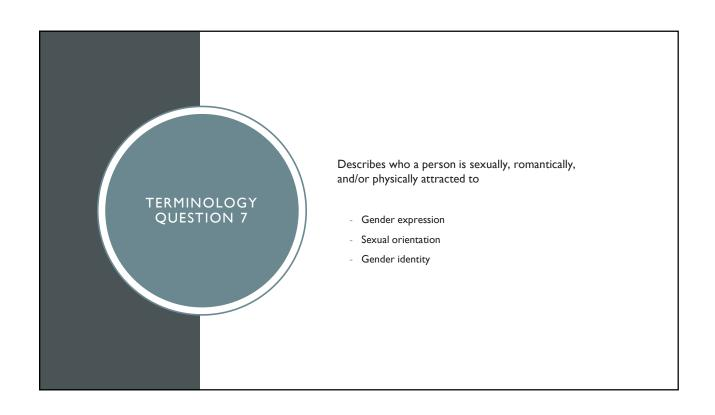












SHARING OUR COLLECTIVE WISDOM (BREAKOUT CIRCLES)

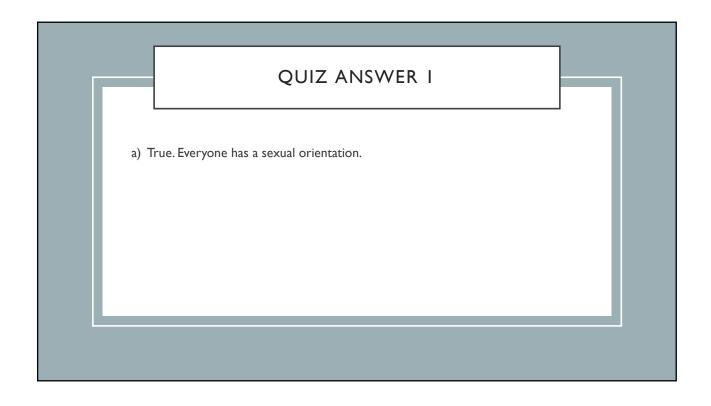
Drawing from your professional and lived experiences, please use your breakout groups to answer the following:

- 1) What drew you to this session today?
- 2) How/why do LGBQ/GNCT young people end up in the justice system?

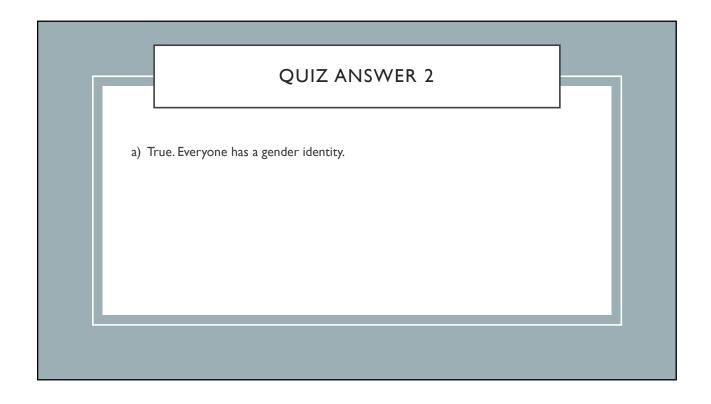
PATHWAYS INTO
THE JUVENILE
JUSTICE SYSTEM

LGBQ/GNCT Youth Research Quiz





QUIZ QUESTION 2 Everyone has a gender identity. a) True b) False



Children begin to become aware of their gender identity at around what age?

- a) 2-4 years
- b) 5-7 years
- c) 8-10 years



QUIZ ANSWER 3

a) 2–4 years

Stephanie Brill and Rachel Pepper, 2008. The Transgende Child: A Handbook for Families and Professionals

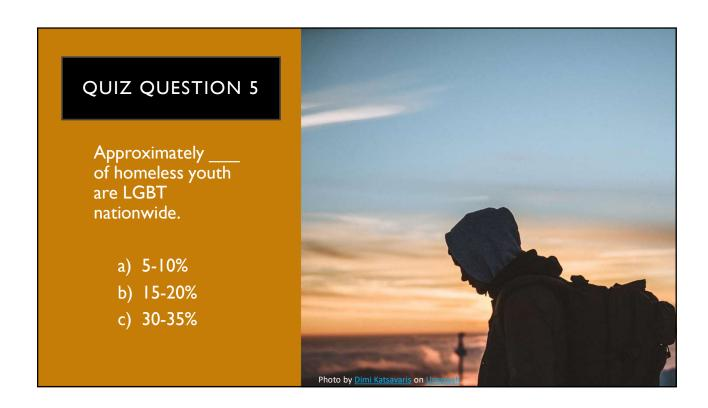
Children begin to become aware of their sexual orientation at around what age?

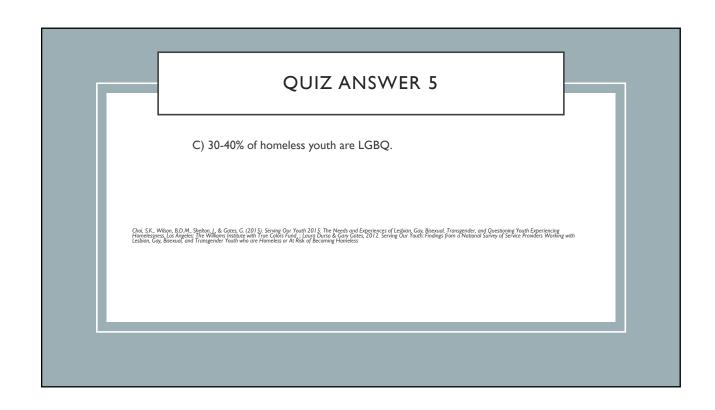
- a) 8 years
- b) 10 years
- c) 12 years

QUIZ ANSWER 4

B) 10 years

Caitlin Ryan, et al., 2010. Family Acceptance in Adolescence and the Health of LGBT Young Adults





What percentage of youth in foster care are LGBTQ?

- a) 19%
- b) 29%
- c) 39%



QUIZ ANSWER 6

a) 19% of youth in foster care identify as LGBTQ.

Minority Youth in Foster Care: Assessing
Disproportionality and Disparities in Los Angeles

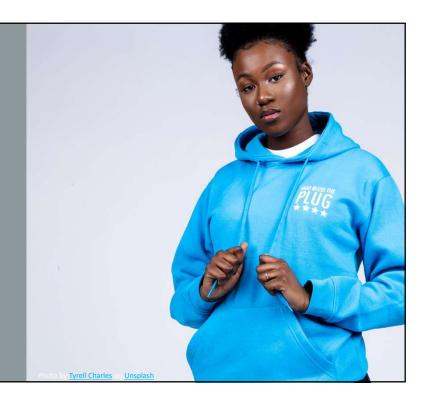
Girls with same sex attraction are more likely to be disciplined in school than boys with same sex attraction.

- a) True
- b) False

QUIZ ANSWER 7

a) True. Girls with same sex attraction are 95% more likely to be disciplined.

Mittleman, Joel. 2018. Sexual Orientation and School Discipline: New Evidence from a Population-Based Sample. Educational Researcher. January 19.; Kathryn E. W. Himmelstein and Hannah Brückner, 2010. Criminal-Justice and School Sanctions Against Nonheterosexual Youth: A National Longitudinal Study



OUTCOMES ACCORDING TO GENDER EXPRESSION

	GC Girls	GNC Girls	GC Boys	GNC Boys
Home removal	20%	42%	9%	23%
Group/foster home	30%	47%	16%	34%
Homelessness	26%	41%	16%	43%
Running away (detention)	21%	33%	12%	22%
Truancy, warrants, VOP (detention)	NS	NS	NS	NS

QUIZ QUESTION 8

What percentage of youth in detention facilities nationwide are lesbian, gay, bisexual, questioning or gender nonconforming and transgender?

- a) 6-7 percent
- b) 20 percent
- c) 40 percent

QUIZ ANSWER 8

b) 20% of youth in detention facilities nationwide are lesbian, gay, bisexual, questioning, or gender nonconforming.

Irvine, Angela, and Canfield, Aisha. "Reflections on New National Data on LGBQ/GNCT Youth In the Justice System." <u>LGBTQ Policy Journal at the Harvard Kennedy School</u>, Volume VII, 2016-17.

QUIZ QUESTION 9

What percentage of girls in detention facilities nationally identifies as LGBQ/GNCT?

- a) 6-7 percent
- b) 20 percent
- c) 40 percent



OUIZ ANSWER 9

c) 40% of girls in detention facilities nationally are lesbian, gay, bisexual, questioning, or gender nonconforming.

Irvine, Angela, and Canfield, Aisha. "Reflections on New National Data on LGBQ/GNCT Youth In the Justice System." LGBTQ Policy Journal at the Harvard Kennedy School, Volume VII, 2016-17.

QUIZ QUESTION 10

The majority of LGBQ and GNCT youth in juvenile detention facilities are white.

- a) True
- b) False

QUIZ ANSWER

a) False. 85% of LGBQ and GNCT youth in detention facilities are youth of color.

Irvine, Angela, and Canfield, Aisha.
"Reflections on New National Data on
LGBQ/GNCT Youth In the Justice System."
LGBTQ Policy Journal at the Harvard Kennedy
School, Volume VII, 2016-17.





YOUTH IN STATE CARE

VICTIMIZED
DISPLACED
SEGREGATED
PUNISHED
CRIMINALIZED
PATHOLOGIZED
ISOLATED
NOT RESPECTED



